

The importance of male factor

Since the advent of assisted reproduction the scientific focus on infertility has mainly concentrated on female issues. This point of view, however, is now shifting as more and more evidence accumulates on the importance of the male factors. Evaluating the fertility of men can be very challenging, as this can only be proven based on the outcomes of their female partners. It is nevertheless estimated that male factor is involved in 40-50% of all infertility cases.

At CooperSurgical, we believe that by increasing the focus on andrology, we can help even more couples realize their ultimate dream – parenthood.

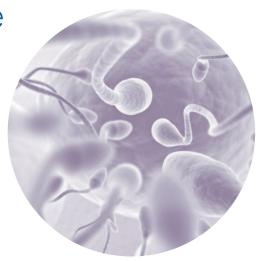
40~50%

of all infertility cases are wholly or in part due to a male factor

Helping you improve success rates

As the field of ART evolves, CooperSurgical continually supports you with high quality and novel solutions that improve the diagnosis and treatment of male subfertility.

We employ industry experts and partner with leading scientists to produce the best possible solutions for you. We approach each challenge with one ultimate aim – enabling you to select the healthiest sperm to maximize success rates.



Minimizing DNA fragmentation in the andrology process

Sperm DNA damage may result in lower fertilization rates, impaired implantation and an increase in rates of pregnancy loss. Sperm DNA fragmentation can occur due to extrinsic factors, such as storage temperatures, media used, time between ejaculation and preparation, and several others. Minimizing any risk of DNA fragmentation is critical throughout each step of sperm processing.

CooperSurgical provides high quality products and, through our expert knowledge, we can offer advice on optimization of each step in the andrology process. To minimize DNA fragmentation and ultimately ensure the best quality sperm sample for fertilization.

At CooperSurgical we have a team of experts ready to assist with any question you might have.



Train with CooperSurgical

and optimize your performance, learn new skills and network with international peers

We invite our customers and partners to come and learn new techniques and share best practices in our fully equipped laboratories.

At our training labs, we provide evidence-based training by skilled, experienced embryologists, including demonstrations and hands-on training in a comprehensive range of ART processes.



Committed to every aspect of andrology

At CooperSurgical, we aim always to ensure that you have the necessary tools to optimize your work along each step of the andrology process. This is why we offer state-of-the-art products to help you analyze, select, prepare and preserve the highest quality sperm samples.





ANALYSIS



Reliable prognostic information is critical in making the right choices for your patients.

Analysis of sperm function, DNA integrity and

physiology enables you to accomplish this.

PREPARATION



Good procedure and good quality products for sperm preparation are prequisite for optimal outcomes.

CooperSurgical can support you with a comprehensive range of products – from microscopes to the HBA® diagnostic assay.

We offer both the equipment required and media for sperm preparation.





FERTILIZATION



CRYOPRESERVATION



Selecting functionally competent, high quality sperm can be enhanced using hyaluronan binding techniques such as PICSI® or SpermSlow™.

The ergonomic design of the Integra™ micromanipulation system makes for ease of use and quick, efficient working.

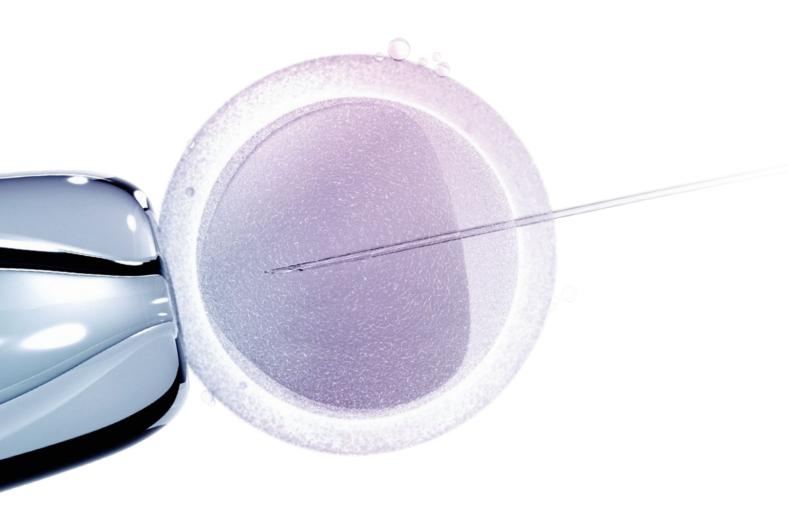
An effective protocol and high-quality products are important elements in sperm cryopreservation and patient management.

We offer a variety of quality products, ranging from oil to micropipettes and micromanipulators, to support your complete treatment approach – whether you are doing IUI, IVF or ICSI.

We offer cryopreservation media to meet all your needs.

Hyaluronan – a natural biomarker for sperm quality

Selecting the right sperm is essential to enhance the chances of achieving a successful ICSI outcome. Compromised sperm may lead to impaired embryo development and an increased risk of pregnancy loss. Hyaluronan is a natural substance found in the cumulus oophorous complex surrounding the oocyte and the ability of sperm cells to bind to hyaluronan is an important biomarker for sperm maturity and quality. Only fully mature sperm that have completed the last crucial stages of spermatogenesis have developed receptors for hyaluronan. By integrating hyaluronan biomarker tools into your workflow you can select sperm of the highest quality.



Ability of sperm to bind to hyaluronan correlates to¹:

- Lower rates of chromosomal aneuploidy
- Lower rates of DNA fragmentation
- Increased chromatin integrity
- Normal head morphology

SPERM SELECTION



PICSI® DISH

ICSI dish with hyaluronan microdots for sperm selection

The PICSI Dish is convenient, easy-to-use and allows for the selection of an individual sperm with enhanced genetic and developmental integrity

- Lower rates of chromosomal aneuploidy and DNA damage in hyaluronan-selected sperm¹
- Reduces early miscarriage rates for patients with low HBA scores³





SPERMSLOWTM

A semi-viscous medium containing Hyaluronan for sperm selection

One step immobilization and selection of mature sperm for ICSI without the use of PVP

- Significantly higher embryo developmental rate²
- Better embryo quality²
- Lower rates of DNA damage in Hyaluronan-selected sperm²
- Lower rates of early miscarriage³

DIAGNOSTIC DEVICE

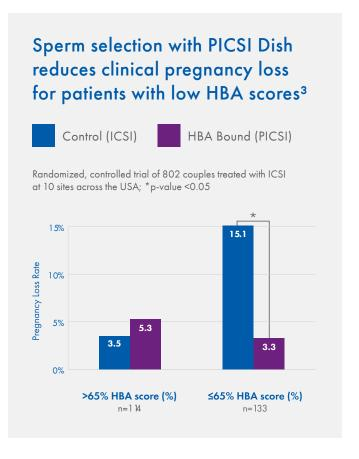


HBA® ASSAY

Designed with duplicate hyaluronan-coated chambers

The HBA Assay allows you to distinguish between mature sperm that express hyaluronan receptors and those that do not. Assessing the proportion of sperm with receptors can be used to decide which treatment is best for your patients

- Sperm sample evaluation in minutes
- HBA score correlates to fertilization, pregnancy and cleavage rates²



^{1.} Huszar G, et al. RBM Online. 2007;14:650–663 2. Fen CTC, et al. Proceedings of Singapore Healthcare. 2013;22:120–124

^{3.} Worrilow KC, et al. Human Reproduction. 2013;28:306–314

Copyright CooperSugical, Inc. • Order No. 60010275 • Version 3-ROW: December 18, 2018. All information correct at time of print. Specifications are subject to change without notice or obligation on the part of the manufacturen

Andrology product range

	SPERM ANALYSIS	SPERM PREPARATION	FERTILIZATION		CRYO MEDIA
			IUI	SPERM SELECTION FOR ICSI	
ORIGIO MEDIA					
NEW! ORIGIO Sperm Wash		•	•		
NEW! ORIGIO Gradient (100%, 90%, 40/80%)		•			
Sperm Preparation Medium		•	•		
Sperm Freezing Medium					•
SAGETM MEDIA					
PureCeption™ (gradient 100%, 40%, 80%)		•			
Quinn's Advantage™ Sperm Freezing Medium					•
HYALURONAN PRODUCTS					
HBA® Assay	•				
PICSI® Dish				•	
$SpermSlow^{\scriptscriptstyle{IM}}$				•	
ADDITIONAL PRODUCTS					
Makler®Chamber	•				
Centrifuges		•			
Microscopes	•	•	•	•	•
Micromanipulators				•	
Oil			•	•	
PVP				•	
IUI Catheters			•		
ICSI Micropipettes				•	